### Introduction To Neural Networks

- Development of Neural Networks date back to the early 1940s. It experienced an upsurge in popularity in the late 1980s. This was a result of the discovery of new techniques and developments and general advances in computer hardware technology.
- Some NNs are models of biological neural networks and some are not, but historically, much of the inspiration for the field of NNs came from the desire to produce artificial systems capable of sophisticated, perhaps ``intelligent", computations similar to those that the human brain routinely performs, and thereby possibly to enhance our understanding of the human brain.
- Most NNs have some sort of "training" rule. In other words, NNs "learn" from examples (as children learn to recognize dogs from examples of dogs) and exhibit some capability for generalization beyond the training data.

# **Neural Network Techniques**

- Computers have to be explicitly programmed
  - Analyze the problem to be solved.
  - Write the code in a programming language.
- Neural networks learn from examples
  - No requirement of an explicit description of the problem.
  - No need a programmer.
  - The neural computer to adapt itself during a training period, based on examples of similar problems even without a desired solution to each problem. After sufficient training the neural computer is able to relate the problem data to the solutions, inputs to outputs, and it is then able to offer a viable solution to a brand new problem.
  - Able to generalize or to handle incomplete data.

### NNs vs Computers

#### **Digital Computers**

- Deductive Reasoning. We apply known rules to input data to produce output.
- Computation is centralized, synchronous, and serial.
- Memory is packetted, literally stored, and location addressable.
- Not fault tolerant. One transistor goes and it no longer works.
- Exact.
- Static connectivity.
- Applicable if well defined rules with precise input data.

#### **Neural Networks**

- Inductive Reasoning. Given input and output data (training examples), we construct the rules.
- Computation is collective, asynchronous, and parallel.
- Memory is distributed, internalized, and content addressable.
- Fault tolerant, redundancy, and sharing of responsibilities.
- Inexact.
- Dynamic connectivity.
- Applicable if rules are unknown or complicated, or if data is noisy or partial.

# **Evolution of Neural Networks**

- Realized that the brain could solve many problems much easier than even the best computer
  - image recognition
  - speech recognition
  - pattern recognition

Very easy for the brain but very difficult for a computer

# **Evolution of Neural Networks**

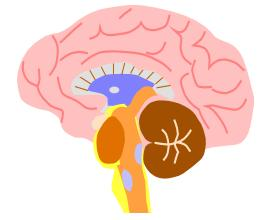
- Studied the brain
  - Each neuron in the brain has a relatively simple function
  - But 10 billion of them (60 trillion connections)
  - Act together to create an incredible processing unit
  - The brain is trained by its environment
  - Learns by experience

Compensates for problems by massive parallelism



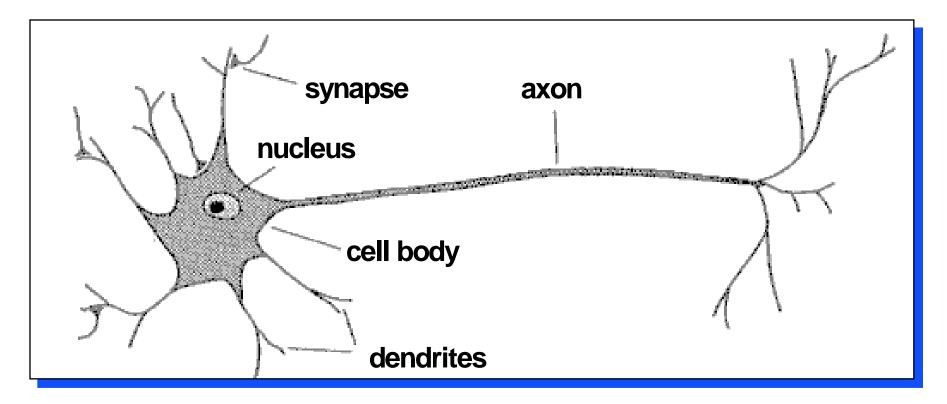
### The Biological Inspiration

- The brain has been extensively studied by scientists.
- Vast complexity prevents all but rudimentary understanding.



- Even the behaviour of an individual neuron is extremely complex
- Engineers modified the neural models to make them more useful
  - less like biology
  - kept much of the terminology

### The Structure of Neurons



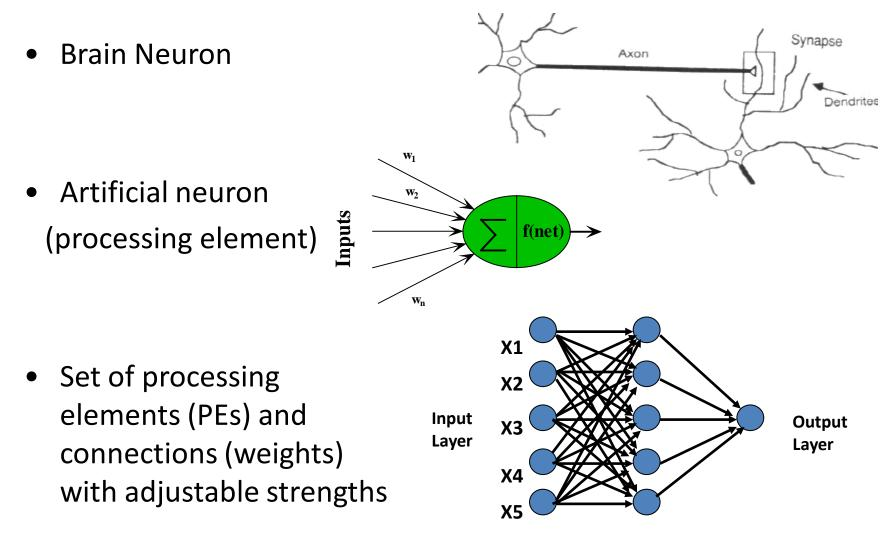
A neuron has a cell body, a branching input structure (the dendrite) and a branching output structure (the axon)

- Axons connect to dendrites via synapses.
- Electro-chemical signals are propagated from the dendritic input, through the cell body, and down the axon to other neurons

### The Structure of Neurons

- A neuron only fires if its input signal exceeds a certain amount (threshold) in a short time period.
- Synapses vary in strength
  - Good connections allowing a large signal
  - Slight connections allow only a weak signal.
  - Synapses either:
    - Excitatory (stimulate)
    - Inhibitory (restrictive)

# **Biological Analogy**



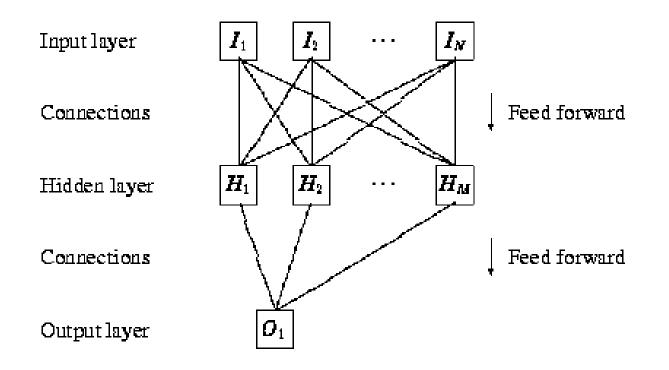
**Hidden Layer** 

### **Benefits of Neural Networks**

- Pattern recognition, learning, classification, generalization and abstraction, and interpretation of incomplete and noisy inputs
- Provide some human problem-solving characteristics
- Robust
- Fast, flexible and easy to maintain
- Powerful hybrid systems

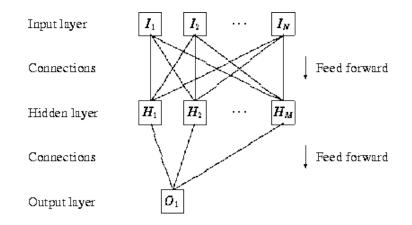
# (Artificial) Neural networks (ANN)

• ANN architecture



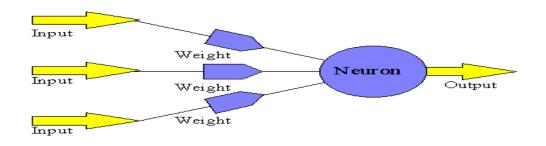
# (Artificial) Neural networks (ANN)

- 'Neurons'
  - have 1 output but many inputs
  - Output is weighted sum of inputs
  - Threshold can be set
    - Gives non-linear response



### The Key Elements of Neural Networks

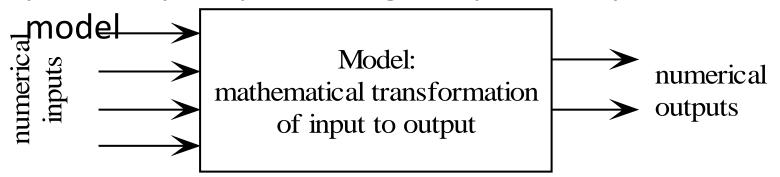
• Neural computing requires a number of neurons, to be connected together into a "neural network". Neurons are arranged in layers.



• Each neuron within the network is usually a simple processing unit which takes one or more inputs and produces an output. At each neuron, every input has an associated "weight" which modifies the strength of each input. The neuron simply adds together all the inputs and calculates an output to be passed on.

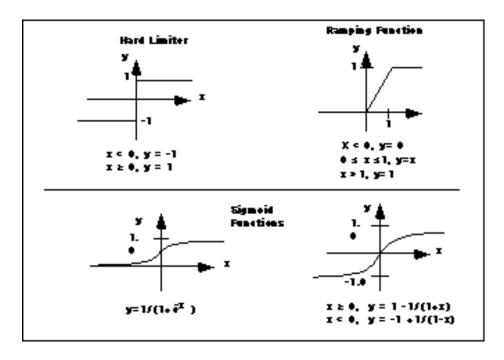
### What is a Artificial Neural Network

- The neural network is:
  - model
  - nonlinear (output is a nonlinear combination of inputs)
  - input is numeric
  - output is numeric
  - pre- and post-processing completed separate from



### **Transfer functions**

• The threshold, or transfer function, is generally non-linear. Linear (straight-line) functions are limited because the output is simply proportional to the input. Linear functions are not very useful. That was the problem in the earliest network models as noted in Minsky and Papert's book *Perceptrons*.



# What can you do with an NN and what not?

- In principle, NNs can compute any computable function, i.e., they can do everything a normal digital computer can do. Almost any mapping between vector spaces can be approximated to arbitrary precision by feedforward NNs
- In practice, NNs are especially useful for classification and function approximation problems usually when rules such as those that might be used in an expert system cannot easily be applied.
- NNs are, at least today, difficult to apply successfully to problems that concern manipulation of symbols and memory.

# (Artificial) Neural networks (ANN)

- Training
  - Initialize weights for all neurons
  - Present input layer with e.g. spectral reflectance
  - Calculate outputs
  - Compare outputs with e.g. biophysical parameters
  - Update weights to attempt a match
  - Repeat until all examples presented

# Training methods

#### • Supervised learning

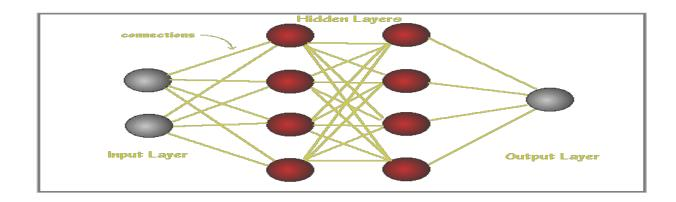
In supervised training, both the inputs and the outputs are provided. The network then processes the inputs and compares its resulting outputs against the desired outputs. Errors are then propagated back through the system, causing the system to adjust the weights which control the network. This process occurs over and over as the weights are continually tweaked. The set of data which enables the training is called the "training set." During the training of a network the same set of data is processed many times as the connection weights are ever refined. Example architectures : Multilayer perceptrons

#### • Unsupervised learning

In unsupervised training, the network is provided with inputs but not with desired outputs. The system itself must then decide what features it will use to group the input data. This is often referred to as self-organization or adaption. At the present time, unsupervised learning is not well understood. Example architectures : Kohonen, ART

### Feedforword NNs

• The basic structure off a feedforward Neural Network

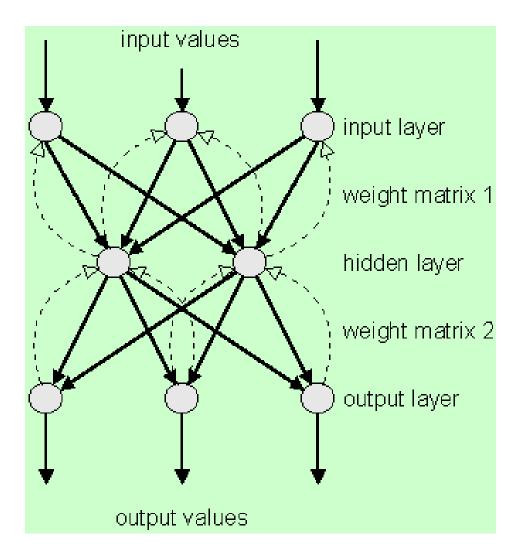


- The 'learning rule" modifies the weights according to the input patterns that it is presented with. In a sense, ANNs learn by example as do their biological counterparts.
- When the desired output are known we have supervised learning or learning with a teacher.

# An overview of the backpropagation

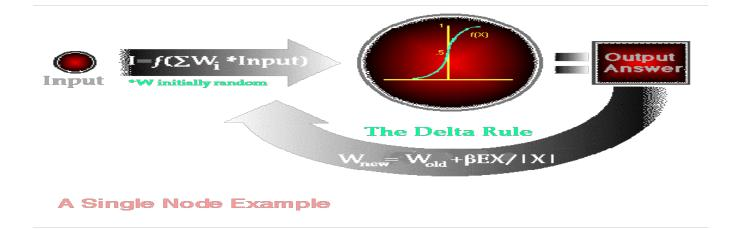
- 1. A set of examples for training the network is assembled. Each case consists of a problem statement (which represents the input into the network) and the corresponding solution (which represents the desired output from the network).
- 2. The input data is entered into the network via the input layer.
- 3. Each neuron in the network processes the input data with the resultant values steadily "percolating" through the network, layer by layer, until a result is generated by the output layer.
- 4. The actual output of the network is compared to expected output for that particular input. This results in an *error value* which represents the discrepancy between given input and expected output. On the basis of this error value an of the connection weights in the network are gradually adjusted, working backwards from the output layer, through the hidden layer, and to the input layer, until the correct output is produced. Fine tuning the weights in this way has the effect of teaching the network how to produce the correct output for a particular input, i.e. the network *learns*.

#### **Backpropagation Network**



## The Learning Rule

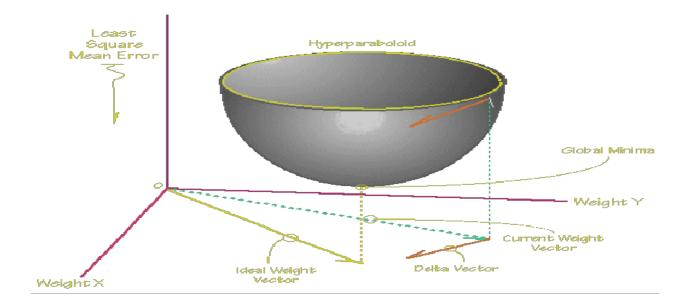
• The delta rule is often utilized by the most common class of ANNs called "backpropagational neural networks".



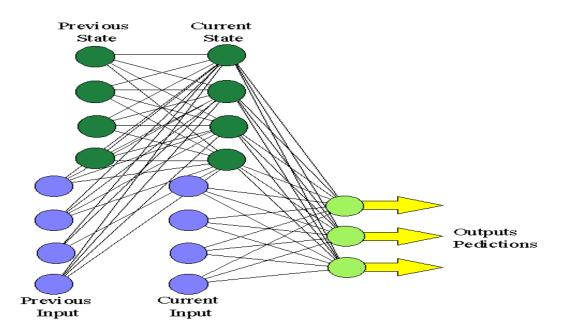
 When a neural network is initially presented with a pattern it makes a random 'guess' as to what it might be. It then sees how far its answer was from the actual one and makes an appropriate adjustment to its connection weights.

### The Insides off Delta Rule

• Backpropagation performs a gradient descent within the solution's vector space towards a "global minimum". The error surface itself is a hyperparaboloid but is seldom 'smooth' as is depicted in the graphic below. Indeed, in most problems, the solution space is quite irregular with numerous 'pits' and 'hills' which may cause the network to settle down in a "local minimum" which is not the best overall solution.



### **Recurrent Neural Networks**

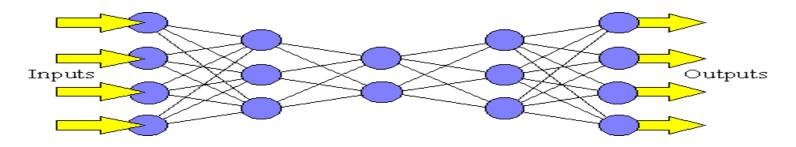


A recurrent neural network is one in which the outputs from the output layer are fed back to a set of input units (see figure below). This is in contrast to feed-forward networks, where the outputs are connected only to the inputs of units in subsequent layers.

Neural networks of this kind are able to store information about time, and therefore they are particularly suitable for forecasting applications: they have been used with considerable success for predicting several types of time series.

### Auto-associative NNs

The auto-associative neural network is a special kind of MLP - in fact, it normally consists of two MLP networks connected "back to back" (see figure below). The other distinguishing feature of auto-associative networks is that they are trained with a target data set that is identical to the input data set.

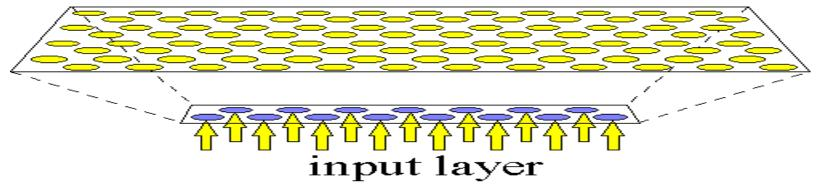


In training, the network weights are adjusted until the outputs match the inputs, and the values assigned to the weights reflect the relationships between the various input data elements. This property is useful in, for example, data validation: when invalid data is presented to the trained neural network, the learned relationships no longer hold and it is unable to reproduce the correct output. Ideally, the match between the actual and correct outputs would reflect the closeness of the invalid data to valid values. Auto-associative neural networks are also used in data compression applications.

# Self Organising Maps (Kohonen)

- The Self Organising Map or Kohonen network uses unsupervised learning.
- Kohonen networks have a single layer of units and, during training, clusters of units become associated with different classes (with statistically similar properties) that are present in the training data. The Kohonen network is useful in clustering applications.

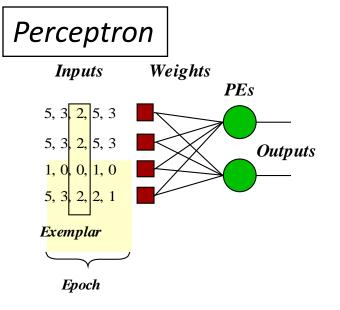
#### output layer

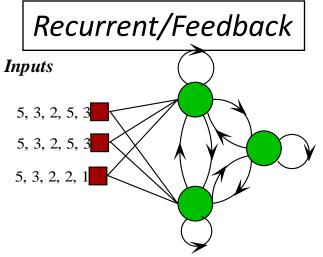


## Neural Network Terminology

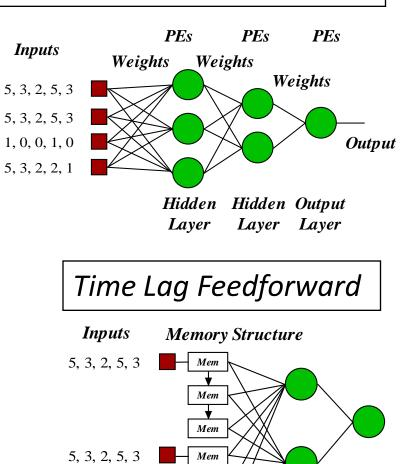
- <u>ANN</u> artificial neural network
- <u>PE</u> processing element (neuron)
- <u>Exemplar</u> one individual set of input/output data
- <u>Epoch</u> complete set of input/output data
- <u>Weight</u> the adjustable parameter on each connection that scales the data passing through it

## **ANN Topologies/ Architectures**





Multiple Layer Feedforward



Mem

Mem

### **Types of Layers**

- The input layer
  - Introduces input values into the network
  - No activation function or other processing
- The hidden layer(s)
  - Perform classification of features
  - Two hidden layers are sufficient to solve any problem
  - Features imply more layers may be better
- The output layer.
  - Functionally just like the hidden layers
  - Outputs are passed on to the world outside the neural network.

## What Makes NNs "Unique"

- Neural networks are nonlinear models
  - Many other nonlinear models exist
    - mathematics required is usually involved or nonexistent.
  - simplified nonlinear system
  - combinations of simple nonlinear functions
- Neural networks are trained from the data
  - No expert knowledge is required beforehand
  - They can learn and adapt to changing conditions online
- They are universal approximators
  - learn any model given enough data and processing elements
- They have very few formal assumptions about the data
   (e.g. no Gaussian requirements, etc.)

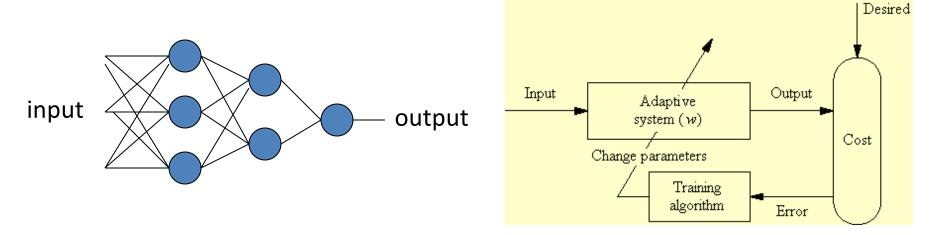
### How do neural nets work?

TRAIN THE NETWORK:

- 1. Introduce data
- 2. Computes an output
- 3. Output compared to desired output
- 4. Weights are modified to reduce error


#### USE THE NETWORK:

- 1. Introduce new data to the network
- 2. Network computes an output based on its training



### **Brief Introduction to Generalization**

- Neural networks are very powerful, often **too** powerful
- Can overtrain a neural network
  - will perform very well on data that it was trained with
  - but poorly on test data
- Never judge a network based upon training data results ONLY!



### The Learning Curve

- We use the Mean Squared Error for training the network
- A plot of Mean Squared Error versus training time (epoch number) is called the learning curve
- Rising learning curve is bad
- Oscillating learning curve is usually bad
- Decreasing learning curve is good
- MSE is not always the best way to analyze the performance of the network (e.g. classification)

### **Multiple Datasets**

- The most common solution to the "generalization" problem is to divide your data into 3 sets:
  - Training data: used to train network
  - Cross Validation data: used to actively test the network during training - used to stop training
  - Testing data: used to test the network after training
  - Production data: desired output is not known (implementation)

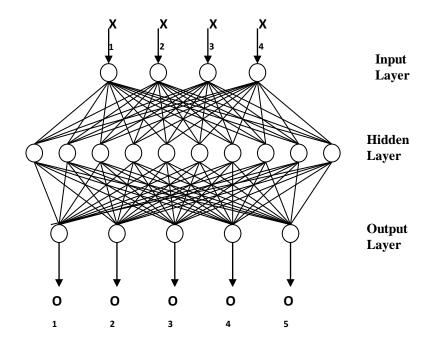
•The multi-layer neural network (MNN) is the most commonly used network model for image classification in remote sensing. MNN is usually implemented using the Backpropagation (BP) learning algorithm.

The learning process requires a training data set, i.e., a set of training patterns with inputs and corresponding desired outputs.

•The essence of learning in MNNs is to find a suitable set of parameters that approximate an unknown input-output relation. Learning in the network is achieved by minimizing the least square differences between the desired and the computed outputs to create an optimal network to best approximate the input-output relation on the restricted domain covered by the training set.

•A typical MNN consists of one input layer, one or more hidden layers and one output layer

•MNNs are known to be sensitive to many factors, such as the size and quality of training data set, network architecture, learning rate, overfitting problems



•In practical implementations of MNNs, it often happens that a well-trained network with a very low training error fails to classify unseen patterns or produces a low generalization accuracy when applied to a new data set.

•This phenomenon is called overfitting. This is partly because the over-training process makes the network learning focus on specifics of this particular training data which are not the typical characteristics of the whole data set. Thus, it is important to use a cross-validation approach to stop the training at an appropriate time

•Basically, we collect two data sets: training data set and testing data set. During training only the training data set is used to train the network. However, the classification performances with both testing and training data are computed and checked. The training will stop while the training error keeps decreasing and the testing performance starts to deteriorate. This parallel cross-validation approach can ensure that the trained network be an effective classifier to generalize well to new/unseen data and can avoid wasting time to apply an ineffective network to classify other data.

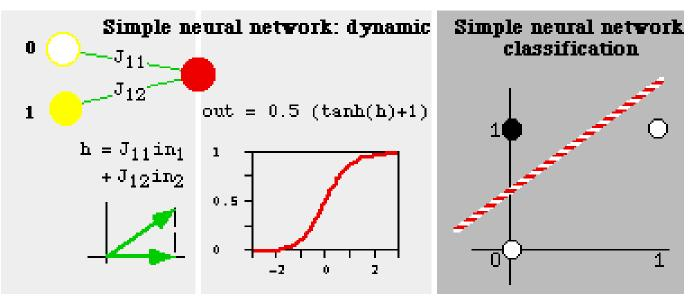
### NASA Intelligent Systems (IS) Program Intelligent Data Understanding (IDU)

### Automated Wildfire Detection and Prediction Through Artificial Neural Networks

Jerry Miller (P.I.), NASA, GSFC Kirk Borne (Co-I), GMU Brian Thomas, University of Maryland Zhenping Huang, University of Maryland Yuechen Chi, GMU Donna McNamara, NOAA-NESDIS, Camp Springs, MD George Serafino, NOAA-NESDIS, Camp Springs, MD

### **Short Description of Wildfire Project**

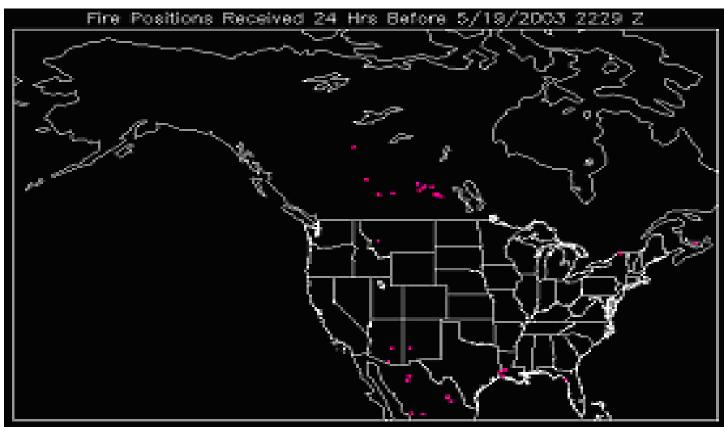
- Automated Wildfire Detection (and Prediction)
  through Artificial Neural Networks (ANN)
  - Identify all wildfires in Earth-observing satellite images
  - Train ANN to mimic human analysts' classifications
  - Apply ANN to new data (from 3 remote-sensing satellites: GOES, AVHRR, MODIS)
  - Extend NOAA fire product from USA to the whole Earth



#### NOAA'S HAZARD WAPPING SYSTEM NOAA's Hazard Mapping System (HMS) is an interactive processing system that allows

NOAA's Hazard Mapping System (HMS) is an interactive processing system that allows trained satellite analysts to manually integrate data from 3 automated fire detection algorithms corresponding to the GOES, AVHRR and MODIS sensors. The result is a quality controlled fire product in graphic (Fig 1), ASCII (Table 1) and GIS formats for the continental US.

Figure – Hazard Mapping System (HMS) Graphic Fire Product for day 5/19/2003



### **OVERALL TASK OBJECTIVES**

To mimic the NOAA-NESDIS Fire Analysts' **<u>subjective</u>** decision-making and fire detection algorithms with a Neural Network in order to:

- remove subjectivity in results
- improve automation & consistency
- allow NESDIS to expand coverage globally

#### Sources of subjectivity in Fire Analysts' decision-making:

- Fire is not burning very hot, small in areal extent
- Fire is not burning much hotter than surrounding scene
- Dependency on Analysts' "aggressiveness" in finding fires
- Determination of false detects

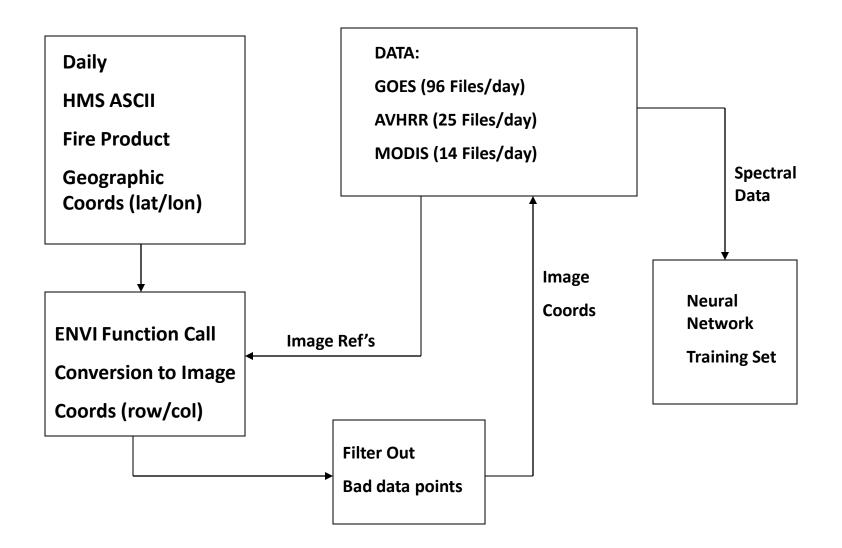
#### Hazard Mapping System (HMS) ASCII Fire Product

**OLD FORMAT** 

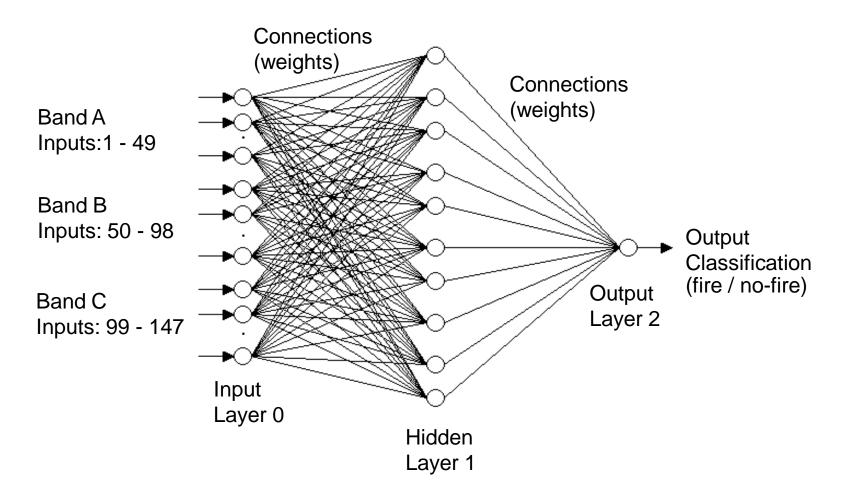
NEW FORMAT (as of May 16, 2003)

Lon, Lat	Lon, La	t, Tim	e, Sa	tellite, Metho	od of Detection
-80.531, 25.351	-80.597,	22.932,	1830,	MODIS AQUA,	MODIS
-81.461, 29.072	-79.648,	34.913,	1829,	MODIS,	ANALYSIS
-83.388, 30.360	-81.048,	33.195,	1829,	MODIS,	ANALYSIS
-95.004, 30.949	-83.037,	36.219,	1829,	MODIS,	ANALYSIS
-93.579, 30.459	-83.037,	36.219,	1829,	MODIS,	ANALYSIS
-108.264, 27.116	-85.767,	49.517,	1805,	AVHRR NOAA-16,	FIMMA
-108.195, 28.151	-84.465,	48.926,	2130,	GOES-WEST,	ABBA
-108.551, 28.413	-84.481,	48.888,	2230,	GOES-WEST,	ABBA
-108.574, 28.441	-84.521,	48.864,	2030,	GOES-WEST,	ABBA
-105.987, 26.549	-84.557,	48.891,	1835,	MODIS AQUA,	MODIS
-106.328, 26.291	-84.561,	48.881,	1655,	MODIS TERRA,	MODIS
-106.762, 26.152	-84.561,	48.881,	1835,	MODIS AQUA,	MODIS
-106.488, 26.006	-89.433,	36.827,	1700,	MODIS TERRA,	MODIS
-106.516, 25.828	-89.750,	36.198,	1845,	GOES,	ANALYSIS

### SIMPLIFIED DATA EXTRACTION PROCEDURE



### Neural Network Configuration for Wildfire Detection Neural Network

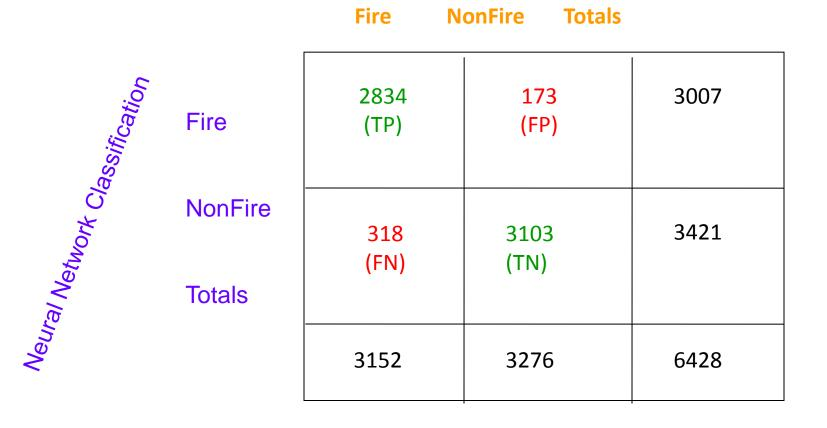


# RESULTS

### Typical Error Matrix (for MODIS instrument)

	False Positive
False Negative	

#### **TRAINING DATA**



### Typical Measures of Accuracy

- **Overall Accuracy** ۲
- Producer's Accuracy (fire) •
- Producer's Accuracy (nonfire) = TN/(FP+TN)•
- User's Accuracy (fire) •
- User's Acuracy (nonfire)

- = (TP+TN)/(TP+TN+FP+FN)
- = TP/(TP+FN)
- = TP/(TP+FP)
  - = TN/(TN+FN)

### Accuracy of our NN Classification

- **Overall Accuracy** = 92.4%
- Producer's Accuracy (fire) = 89.9%
- Producer's Accuracy (nonfire)
- User's Accuracy (fire) •
- User's Acuracy (nonfire)

= 94.2%

= 94.7%

= 90.7%

### Land-cover Classification and Mapping for Eastern Himalayan State Sikkim

Ratika Pradhan, Mohan P. Pradhan, Ashish Bhusan, Ronak. K. Pradhan, M. K. Ghose

Abstract— Area of classifying satellite imagery has become a challenging task in current era where there is tremendous growth in settlement i.e. construction of buildings, roads, bridges, dam etc. This paper suggests an improvised k-means and Artificial Neural Network (ANN) classifier for land-cover mapping of Eastern Himalayan state Sikkim. The improvised k-means algorithm shows satisfactory results compared to existing methods that includes k-Nearest Neighbor and maximum likelihood classifier. The strength of the Artificial Neural Network (ANN) classifier lies in the fact that they are fast and have good recognition rate and it's capability of self-learning compared to other classification algorithms has made it widely accepted. Classifier based on ANN shows satisfactory and accurate result in comparison with the classical method.

Index Terms— Image classification, k-means, Artificial Neural Networks (ANN), perceptrons, signature sets.

For ANN classifier to design and implement, we have used MATLAB 7.

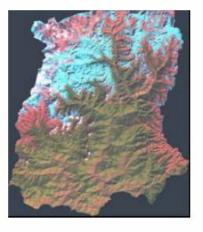


Figure 2: Multi-spectral LISS II Satellite Imagery for State Sikkim