

Zin Obelisk
Group Problem Solving Activity

In the ancient city of Atlantis, a solid, rectangular object, called a Zin, was built in honor of the goddess Tina. The structure took less than two weeks to complete.

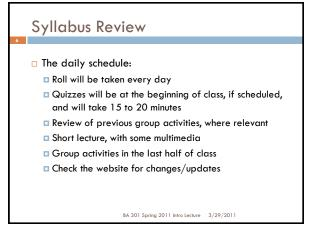
The task of your team is to determine on which day of the week the obelisk was completed. You have fifteen minutes for this task. Do NOT choose a formal leader for your group.

You will be given cards containing information related to the task. You may share this information orally, but you may NOT show your cards to other participants.

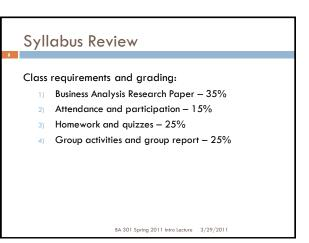
BA 301 Spring 2011 Intro Lecture 3/29/2011

Syllabus Review Contact Info Email – canobles@msn.com Include your section number and something about the question in the subject line. A day or two for response (not hours). Make sure your question or issue is clear. If it's really important – come see me during office hours. BA 301 Spring 2011 Intro Lecture 3/29/2011


Syllabus Review The book: Problem Solving Handbook Available for free as a PDF on the course website By PSU Professor Kristi Yuthas Covers the problem-solving framework Supplemental — The Curious Researcher by Bruce Ballenger Available in the bookstore or at Amazon, etc. Useful if you're rusty doing research and writing papers.



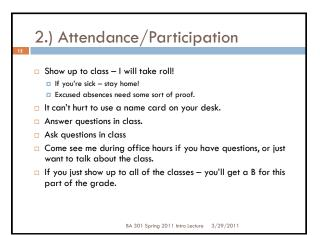
Syllabus Review The website: http://web.pdx.edu/~charlesn/ or D2L (first term for this – be patient!) All handouts will be available on these websites. This sites will be updated often. All quizzes and homework assignments are located on the websites. Group Activity Instructions must be downloaded from the websites. PDFs of lectures will be on the websites, but after the class!



1.) Research Paper This is a research paper – start early! Choose a company from the Fortune 500 list (positions 201 to 400) – get your choice to me next week on the personal info sheet. Use the problem solving process learned during the term to find problems and develop solutions Due on the last day of class (not Final's Week) 10 pages of text (n/1 TOC, graphics, bibliography and appendices) Check the website for advice and a template. In a few weeks we'll discuss the term paper in more detail in class.



1.) Research Paper | New strategy: | Get the assignment | Choose a topic | Spend a few weeks doing research – Internet and the library | Wait until a few days before the paper is due | Write the paper the night before it's due | Pray!



3.) Homework & Quizzes Answer the questions on the homework assignment sheets (found on the web page) Neatness does count, no handwritten assignments. I will ask for a resubmission on work with errors and typos. You must use the HW assignment template. Some early term paper work is part of the homework. Due dates are shown on the calendar – no email submissions and no late homework (w/o legitimate excuse). Quizzes – list of possible questions will be handed out early – two or three will be chosen Quizzes draw from reading & lecture


BA 301 Spring 2011 Intro Lecture 3/29/2011

4.) Group Activities - Participate with your group – there will be group activities during each class. - Group Activity Instructions must be downloaded from the website. - Compile and turn in your group work at the end of the term - Notes taken during in-class group activities - Analysis/review written by the scribe after the activity - End of term group evaluation - There is a short group presentation at end of term - There are additional guidelines on the website.

Hints & Tips Start early on the paper. Show up to class and participate. Take the group work seriously. Don't wait to the last minute to deal with group issues or problems. Don't miss any of the quizzes or assignments. Ask me if you have questions...

Activity 0.1 — Part 1 Working on your own, think about a problem you have solved, or a decision you have made in the past. On a sheet of paper, write down the specific steps you took to solve the problem (or make the decision). Take notes! Be prepared to discuss these in class, and in your groups during the next class.

Group Activity 0.1 - Part 2 Spend time talking over your personal problem solving processes written down after the last class. Discuss the similarities and differences. SCRIBE: Take notes on the discussion. Keep the notes with the group materials, along with each group member's process overview. NOTE: Complete only question 1 of Part 2 at this time.



Group Activity 0.1 - Part 2 Spend time talking over your personal problem solving processes written down after the last class. Discuss the similarities and differences. SCRIBE: Take notes on the discussion. Keep the notes with the group materials, along with each group member's process overview. NOTE: Complete only question 1 of Part 2 at this time.



